



ORDERING FORM

FIXTURE: PL02 PARKER VICTORIA

EXAMPLE: PL02-4FT-24W-UNV-35K-DM-LINK-02

CODE	WATTS & LUMENS	VOLTAGE	KELVIN	ОРТ	IONS	ACCESSORIES	
PL02-4FT PL02-8FT	4FT 24W-3360L 36W-5040L 50W-7000L 8FT 60W-8400L	UNV-100-277V	3K -3000K 35K -3500K 4K -4000K 5K -5000K 65K -6500K	DM-Dimmal STANDA LINK-Linkab MS-Motion Field Inst	ARD le Sensor	01-Stainless Steel Suspending Cable 02-Link Back Board 03-Wire Box Cover	
	ACCESSORIES						
	01		02		(mg	03	









Parker Victoria



LED Linear Fixture

FEATURES

- Linkable, Motion Sensor
- IP20 / IK08, Up to 140 lm/W
- 5 Year Warranty
- · Non-Flicker Standard
- Integrated Through-Wiring
- 70% Energy Saving Against T8/T5 Fittings
- 78,000 Hours (L70B10@Ta 25°C)
- 91,000 Hours (L70B50@Ta 25°C)
- BESA and Conduit Entry Design
- Housing Made of Anodized Aluminum
- Push Fit / Quick Terminal Installation

APPLICATION

COMMERCIAL

Corridors and Stairways, Meeting Rooms, Entrance Areas, Offices

EDUCATION

Classrooms, Cafeterias, Auditoriums, Sports Halls

HEALTH CARE FACILITIES

Hospitals, Clinics

SHOP & RETAIL

Shopping Malls, Supermarkets, Retail Stores


ARCHITECTURAL

Exhibition Centers, Libraries, Museums, Concert Halls





SIZE



Model No.	Size A (feet)	Size B (inches)	Size C (inches)
PL02	4 FT	3.35"	3.55"
PL02	8FT	3.35"	3.55"

SPECIFICATIONS

MODEL	POWER (W)	LUMENS Frosted	lm/W
PL02/ 4FT	24	3360	140
PL02/ 4FT	36	5040	140
PL02/ 4FT	50	7000	140
PL02/ 8FT	60	8400	140

Notes: Above lumens based on 4000K Ra: 80

*All values in +25°C Ambient Temperature, Luminous Flux Tolerance +-5%, Output Power Tolerance +-5%.

TECHNICAL PRODUCT INFORMATION

Temperature: Operating: -20~+40°C **Storage:** -40~+85°C

Light Source: 2835 SDCM 5(SDCM 3 Optional)

Beam Angle: 120°

CCT Range: 3000K | 3500K | 4000K | 5000K | 6500K

CRI Range: 80/90

AC Input: 100-277V 50/60Hz Light Efficiency: 140 lm/W

PF:>0.93 THD<20% Power Efficiency: >0.9 Humidity: Storage and Operating: 10%-80%

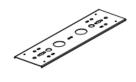
Waterproof: IP20 & IK08

Recommended Installation Height: 6.5-26ft **Lens:** Polycarbonate / Vandal Resistant

Optional: Linkable, Motion Sensor (Field Installed)

ACCESSORIES





02

Function: ☑ Dimmable Dimming to be 0-10V

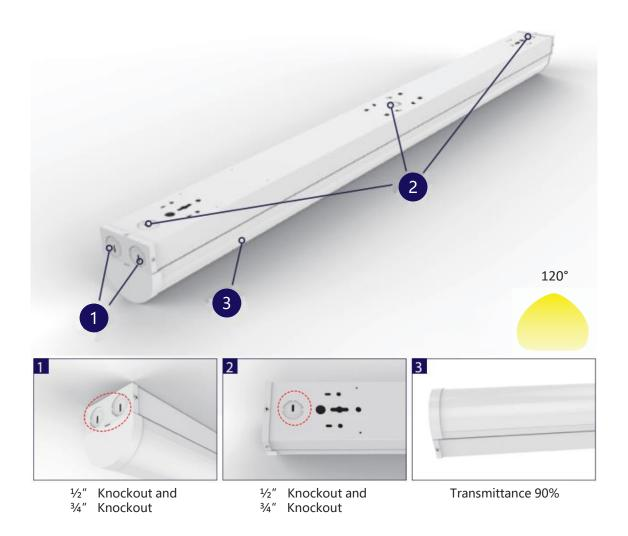


03

	IMAGE	PART #	DESIGNATION	MATERIAL	QTY	ACCESSORY USE
Optional	01	PL02-SUSPC01	Suspending Cable	Stainless Steel	2 PC	Suspension
	02	PL02-LBB02	Link Backboard	Stainless Steel	1 PC	Linkable
	03	PL02-WBC03	Wire Box Cover	Stainless Steel	2 PC	Ceiling Mount



FEATURES



Input Voltage

Input Voltage	Max Qty	Size Cable (inches)	Input Voltage	Max Qty	Size Cable (inches)
100VAC/24W	15	optional	100VAC/24W	30	optional
100VAC/36W	10	optional	100VAC/36W	20	optional
100VAC/50W	7	optional	100VAC/50W	14	optional
100VAC/60W	6	optional	100VAC/60W	12	optional

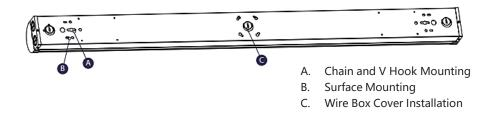


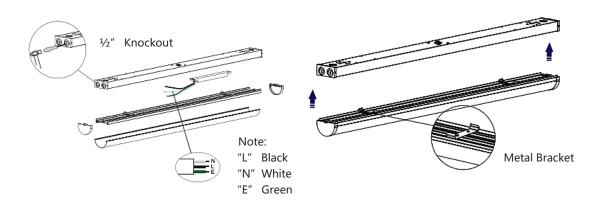


APPLICATION



Installation

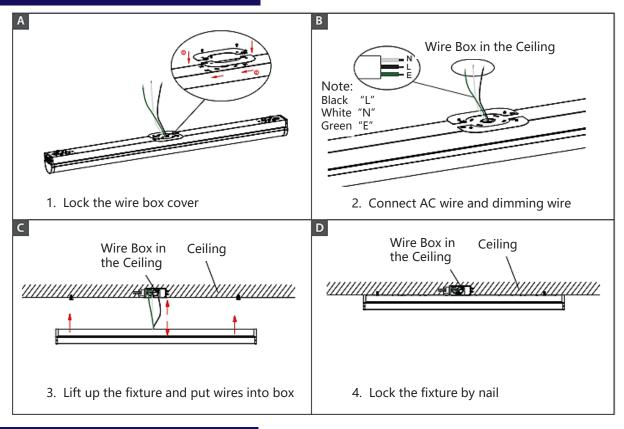




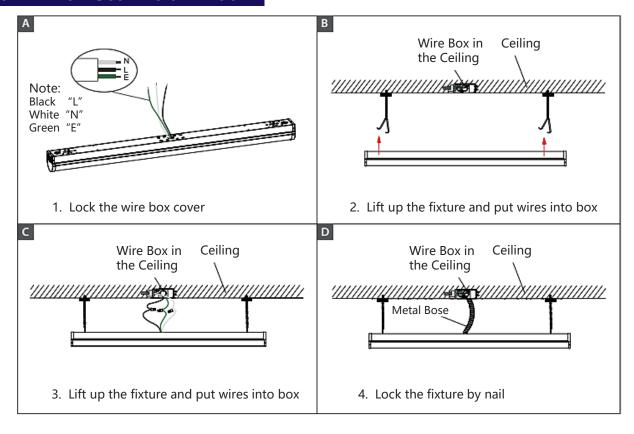




Installation Ceiling Mount



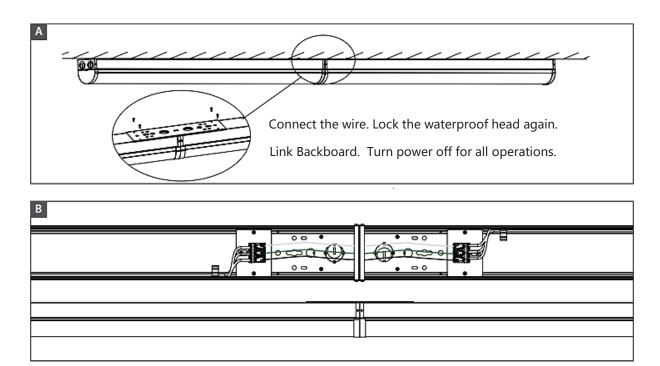
Installation Suspension Mount







INSTALLATION LINKABLE



INSTALLATION FOR DIMMABLE

