



# **ORDERING FORM**

FIXTURE: PL07G PARKER CORDIA

EXAMPLE: PL07G-4FT-40W-EF-4K-01

CODE	FT, WATTS & LUMENS	FEED	KELVIN	ACCESSORIES
PL07G	2FT-20W-2000L 3FT-30W-3000L 4FT-40W-4000L 5FT-50W-5000L 5FT-65W-6500L 6FT-65W-6500L	EF-End Feed  BF-Back Feed	<b>3K</b> -3000K <b>4K</b> -4000K <b>5K</b> -5000K <b>6K</b> -6000K	01-Small Metal Bracket STANDARD  02-Adjustable Aircraft Cable 10FT
Note: Dimmable <u>Standard</u>		Note: Use <i>BF</i> for a continuous run.  If you use <i>EF</i> there will be a gap.		










# Parker Cordia







# **Standard Cordia**

Parker Cordia PL07G is an ambient linear vapor tight LED product with high efficiencies of 100 lm/W, an aluminum body to enhance heat dissipation, and flexible installation supporting either surface or suspended mounting kits. Designed with a full-length polycarbonate lens, it is a waterproof, dustproof and pressure proof product that can be used in a wide variety of industrial and commercial environments such as warehouses, parking lots, stairwells and many more. The 6-foot cord is standard.

# **FEATURES**

- IP66 / IK10
- SDCM 3 or 6
- 100 lm/W
- · Linkable Option
- Non-Flicker Standard
- Up to 70% Energy Savings
- 50,000 Hours, 5 Year Warranty
- Feed Choices: End Feed or Back Feed
- Dimmable Available; Emergency Not Available
- Wide Use in Commercial and Industrial Applications

# **APPLICATION**

#### INDUSTRIAL

Warehouses, Production Halls, Parking Areas, Stairwells

#### EDUCATION

Classrooms, Cafeterias, Auditoriums, Sports Halls

#### SEMI-OUTDOOR

Car Garages, Pools, Airports, Train/Bus Stations, Gas Stations, Parks, Toll Stations

#### SHOP & RETAIL

Shopping Malls, Supermarkets, Retail Stores

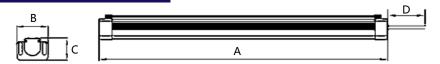
#### ARCHITECTURAL

Exhibition Centers, Libraries, Museums, Concert Halls





# SIZE



Model No.	Size A (inches)	Size B (inches)	Size C (inches)	Size D (inches)
PL07G	24"	3.3"	2.5"	39"
PL07G	36"	3.3"	2.5"	39"
PL07G	48"	3.3"	2.5"	39"
PL07G	60"	3.3"	2.5"	39"
PL07G	60"	3.3"	2.5"	39"
PL07G	72"	3.3"	2.5"	39"

# **SPECIFICATIONS**

Model No.	Power (W)	Lumens	lm/W
PL07G/2FT	20	2000	100
PL07G/3FT	30	3000	100
PL07G/4FT	40	4000	100
PL07G/5FT	50	5000	100
PL07G/5FT-A	65	6500	100
PL07G/6FT	65	6500	100

**Notes:** Frosted cover is 10 lm/W less than clear cover. Above lumens based on 4000K Ra: >80

# **TECHNICAL PRODUCT INFORMATION**

**Operating:**  $-20 \sim +40 ^{\circ} \text{C}$  **Storage:**  $-40 \sim +85 ^{\circ} \text{C}$ 

Light Source: 2835 CRI Range: 80+ Certification: UL Beam Angle: 120°

**CCT Range:** 3000K | 4000K | 5000K | 6000K

**AC Input:** 100-277V 50/60Hz **Light Efficiency:** 100 lm/W

**PF:** >0.93 **THD** <20% **Power Efficiency:** >0.87

Waterproof: IP66 & IK10

**Recommended Installation Height: 8-19ft** 

Function: ☑ Dimmable Dimming to be 0-10V

# **A**CCESSORIES

01



02



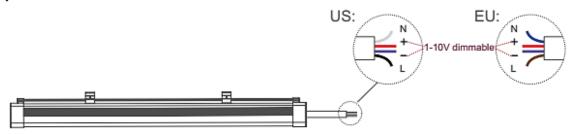
	IMAGE	PART #	DESIGNATION	MATERIAL	DESCRIPTION	QTY	ACCESSORY USE
Standard	01	PL07-SMB01	Small Metal Bracket	Stainless Steel	2" x1.5" x .75"	2 PC	Suspension & Ceiling Mount
Optional	02	PL07-AACC10FT03	Adj. Aircraft Cable	Stainless Steel	Up to 10 Feet	2 PC	Adjustable Suspension Mount



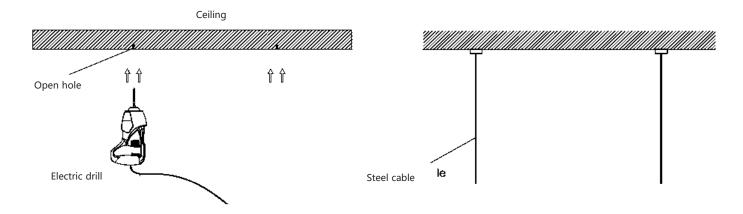


# INSTALLATION

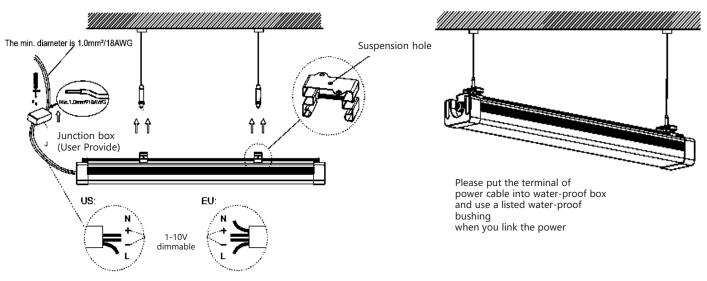
# **Control Map**



### **Suspension Mount**



- A. Mark correct position and screw hole
- B. Screw the steel cable onto ceiling

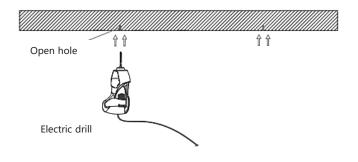


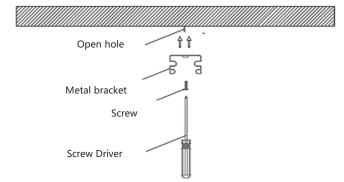
- C. Hang the fixture under the steel cable and secure the fixture by the steel cable
- D. Adjust the position of the fixture and clean it.



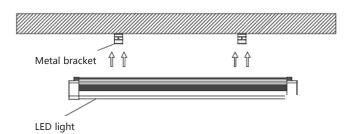
# **INSTALLATION**

# **Ceiling Mount**



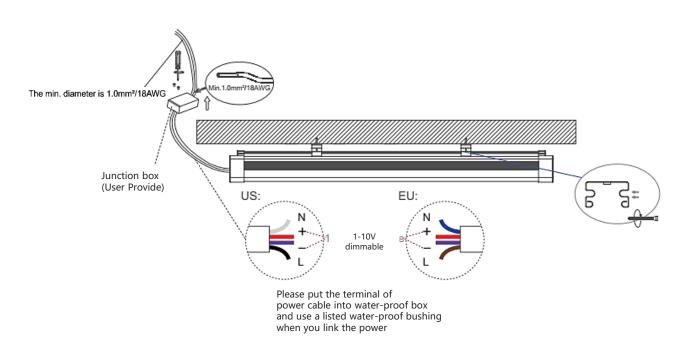


# A. Mark correct position and screw hole



B. Screw the clip tightly onto ceiling

# C. Install the lamp into the clips



# D. Adjust the position of the fixture and clean it